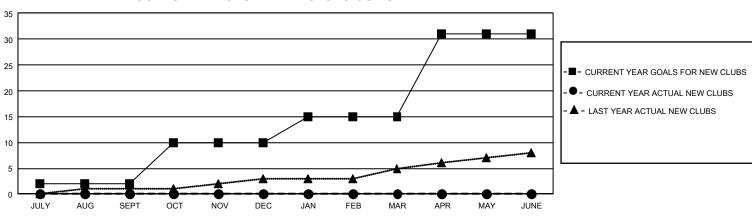


GAT MONTHLY MEMBERSHIP PROGRESS REPORT

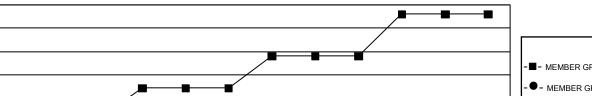
GMT Constitutional Area 1, Group C

REPORT DOES NOT INCLUDE CLUBS IN UNDISTRICTED AREAS.

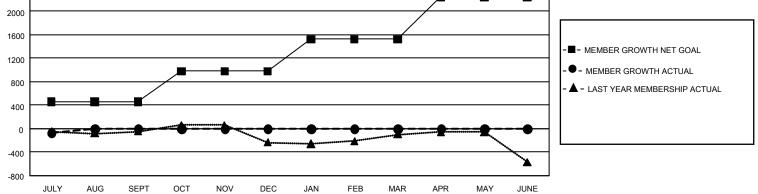
Clubs				Members			
RESULTS FOR 2024-2025				RESULTS FOR 2024-2025			
QUARTER	NEW CLUB GOAL	NEW CLUBS	DROPPED CLUBS	QUARTER	EMBER GROWTH NET GOAL	MEMBER GROWTH ACTUAL	DROPPED MEMBERS ACTUAL (including transfers)
JULY/AUG/SEPT	- 6	0	0	JULY/AUG/SEPT	455	281	316
OCT/NOV/DEC	24	0	0	OCT/NOV/DEC	525	0	0
JAN/FEB/MAR	15	0	0	JAN/FEB/MAR	543	0	0
APR/MAY/JUNE	48	0	0	APR/MAY/JUNE	719	0	0







GOALS AND ACTUAL MEMBERS CUMULATIVE



DROPPED CLUBS: 0		139 CLUBS OF 1,394 ADDED 1 OR MORE NEW MEMBERS	GENDER DISTRIBUTION		
			MALE	29,036 (68.60%)	
l			FEMALE	13,273 (31.36%)	
DROPPED MEMBERS			NON BINARY	3 (0.01%)	
DECEASED 40			PREFER NOT TO ANSWER	15 (0.04%)	
CLUB CANCELLED	0		TOTAL FAMILY UNIT MEMBERS 8,71		
OTHER	275	CLICK HERE FOR			
TOTAL	315	CUMULATIVE MEMBERSHIP DATA	FAMILY MEMBERS PAYING HALF DUES 4,43		
TOTAL	315		FAMILY MEMBERS PAYING HALF DUES 4,4		

2400